

DEPARTMENT OF ELECTRICAL AND ELECTRONICS ENGINEERING

GREEN ENERGY CLUB


REPORT ON

"Green Conservation Campaign" 9TH

SEPTEMBER, 2019

VENUE: Government Primary School, DODDANEKUNDI





DO THE EARTH A FAVOUR AND BE A POWER SAVER

Reduce, Reuse, and Recycle



NHCE

ಮನೆಗೊಂದು ಗಿಡ ಉರಿಗೊಂದು ವನ

Venue: Government Primary school Doddanekundi Date: 9/9/2019

A STEP TOWARDS BRINGING A CHANGE IN THE YOUNG MINDS ಹೌದು... ನಿಜಕ್ಕೂ ಈ ಪ್ರಕೃತಿ ಎಷ್ಟು ಸುಂದರವಾಗಿದೆಯಲ್ಲವೇ? ಸಮುದ್ರ ತೀರದಲ್ಲೋ ಅಥವಾ ಹನೆರು ಮರಗಳ ನಡುವೆ ಕುಳಿತುಕೊಂಡಾಗ ನಮ್ಮ ಮನಸ್ಸಲ್ಲಿ ಶಾಂತಿ, ಪ್ರೀತಿಯ ಭಾವನೆಗಳು ಆವರಿಸಿಕೊಂಡಿರುತ್ತದೆ. ಆದರೆ ನಾವು ತಂತ್ರಜ್ಞಾನದ ಗಾಲಿಗೆ ಸಿಕ್ಕೆ ಮುಂದೆ ಉರಿಳಿದಂತೆ ಪ್ರಕೃತಿಯೊಡಗಿನ ಬಾಂಧವ್ಯ ಕಡಿಮೆ

CONTENT

Acknowledgement

Objectives

* Activities.

Purpose of visit

♦ What we delivered

Conclusion

ACKNOWLEDGEMENT

I am so glad and thankful to Principal, Dr.S.Manjunatha and head of the department Dr.RamKumar and to our co-ordinators , Vinod Kumar , Kavitha Chenna Reddy , Rajesh, who gave us guidelines about green energy club and made us to work more effectively in canvacing the school.

I especially thank to the Principal of Doddanekundi Government School who gave us opportunity to put an campaign over their school.

OBJECTIVE:

- To cater the basic knowledge on Green Energy
- To acquire knowledge on Energy Savings.

ACTIVITIES:

- Presentation on Green Energy.
- Presentation on Energy Savings.

PURPOSE OF VISIT



Our main purpose of visit is to government school is to

conduct an "Energy conservation campaign to Enlighten the young minds about energy conservation" from green energy club.

WHAT WE DELIVERED

1. ELECTRICAL ENERGY CONSERVATION:

ಮನೆಯಲ್ಲಿ

- ನಾವು ದೀಪಗಳನ್ನು ಅನಗತ್ಯವಾಗಿ ಸ್ವಿಚ್ ಮಾಡಬಾರದು.
- ಸ್ಟಾರ್ ರೇಟಿಂಗ್ಗಳನ್ನು ವಿಶ್ಲೇಷಿಸುವ ಮೂಲಕ ನಿಮ್ಮ ವಸ್ತುಗಳು ಬಳಸಿಕೊಳ್ಳುವ ಶಕ್ತಿಯನ್ನು ಕಡಿಮೆಗೊಳಿಸುತ್ತದೆ.
- ನಿಮ್ಮ ನೀರಿನ ತಾಪನ ದಕ್ಷತೆಯನ್ನು ಸುಧಾರಿಸಿಕೊಳ್ಳಿ

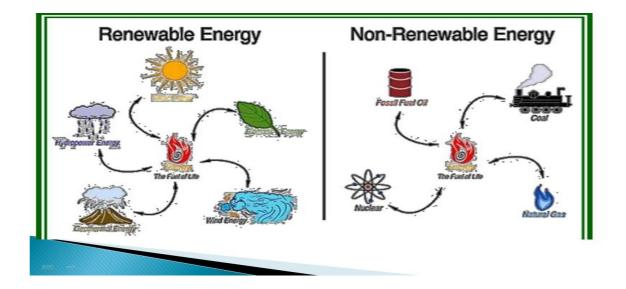




- ✤ We taught how to conserve energy in homes and at Public places by giving few examples.
- ✤ We explained if energy conserved how it is going to helpful.
- ✤ How energy is conserved in India?

2. AWARENESS IN RENEWABLE ENERGY RESOURCES:






- Firstly we explained about different forms of renewable energy resources that are available in nature.
- ✤ We taught about how energy will help us in each and every step of our life.
- Then we taught few technical points like how we can produce electrical energy renewable energy resources.

3. <u>CONSERVE ENERGY AND PRESERVE NATURAL</u> <u>RESOURCES:</u>



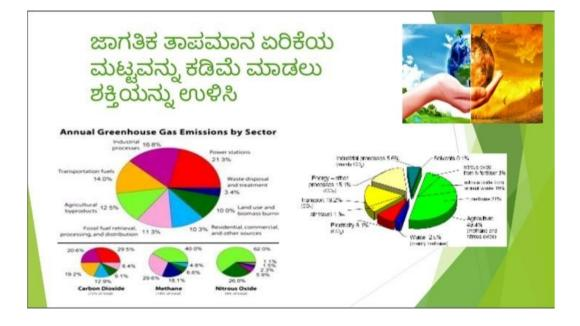


We taught the importance of natural resources & its uses, why is it important to use natural resources wisely?

We also explained the importance of natural resources like soil, minerals, forests and petroleum etc.

4. SAVE ENERGY TO REDUCE GLOBAL WARMING:





- ✤ As the children were primary class students firstly we explained what is global warming.
- ✤ Then we helped them by giving some tips to reduce global warming.
- ✤ Then the very basic and simple reasons for depletion of ozone layer.

PICTURES OF EVENTS:-



















CONCLUSION

Creating awareness in the young Minds. It was really very interesting to interact with school Children and their response to our talks was really awesome. We from Green Energy Club are completely satisfied with this campaign. It brought such a Enthusiasm that everyone are ready to do few more campaigns to give awareness to the upcoming generation

Report By



YASHVANTHA P 3RD SEM 'A' /EEE